



Article Revision of the *Plagiothecium cavifolium* complex (Bryophyta: Plagiotheciaceae)

Grzegorz J. Wolski^{1,*}, Aneta Tylak² and William R. Buck³

- ¹ Department of Geobotany and Plant Ecology, Faculty of Biology and Environmental Protection, University of Lodz, ul. Banacha 12/16, 90-237 Lodz, Poland
- ² Department of Classical Philology, Faculty of Philology, University of Lodz, ul. Pomorska 171/173, 91-404 Lodz, Poland
- ³ Institute of Systematic Botany, The New York Botanical Garden, New York, NY 10458-5126, USA
- * Correspondence: grzegorz.wolski@biol.uni.lodz.pl

Abstract: In the Northern Hemisphere, Plagiothecium cavifolium is currently one of the most widely distributed species. This taxon has been described as extremely variable for decades, but the reasons for this variability have not been investigated in detail. The analysis of original materials and diagnoses, as well as a detailed analysis of the history of names considered as synonyms of P. cavifolium sensu lato, showed that in terms of qualitative and quantitative characteristics, a number of the names of this complex differ significantly from the diagnosis of Hypnum cavifolium (basionym of P. cavifolium). The most important features distinguishing individual taxa include: julaceous stems; imbricate leaves, their symmetry, concavity; serration of leaf apices; the length of the cells from the middle part of the leaf; and the orientation of the capsules. Thus, the research conducted within P. cavifolium sensu lato made it possible to distinguish seven separate taxa: P. cavifolium (= P. cavifolium sensu stricto), P. flaccidum, P. tenue (being a new combination), P. ikegamii, P. subjulaceum, P. sakuraii and P. otii (four resurrected species). In addition, the analysis of original materials and the diagnosis of several taxa allowed them to be excluded from the described complex, and here we propose their synonymization with other taxa, such as P. longisetum and Hygrohypnum luridum. Photographic documentation and a key to distinguishing species within the described complex are attached. For two names (P. sakuraii and P. succulentum var. longifolium) lectotypes are proposed.

Keywords: diagnosis; *Hypnum cavifolium*; new combinations; *Plagiothecium flaccidum*; *P. ikegamii*; *P. otii*; *P. sakuraii*; *P. subjulaceum*; *P. tenue*; synonymy; taxonomy

1. Introduction

Plagiothecium cavifolium sensu lato is listed from almost all countries of Eurasia and on both coasts of North America. Similarly, the *P. denticulatum* and *P. nemorale* complexes have a comparable distribution in the Northern Hemisphere, and along with *P. cavifolium*, they are the most common and widespread species in the genus [1–3].

The basionym of *Plagiothecium cavifolium* (Brid.) Z.Iwats. is *Hypnum* (*Stereodon*) *cavifolium* La Pyl. *ex* Brid., which was published in *Bryologia Universa* [4]. In the diagnosis, the author stated, e.g., this species is characterized by concave, entire (not serrate), julaceous leaves and inclined capsules. Now, after almost 200 years, Wolski [5] stated that this taxon is very variable and probably is too broadly interpreted. On the other hand, despite the described outstanding variability, in the latest taxonomic studies, only one infraspecific within it is distinguished—*P. cavifolium* var. *orthocladium* (Schimp.) Z.Iwats. [3].

The abovementioned infraspecific variability of the *Plagiothecium cavifolium* complex affects qualitative and quantitative characteristics [5]. Thus, various individual authors have indicated that this taxon is small, medium to large-sized [6–9]; pale green to yellow-ish [1,6,8,10–12]; glossy [1,6,8]; with a more or less distinct metallic luster [6]; forming loose



Citation: Wolski, G.J.; Tylak, A.; Buck, W.R. Revision of the *Plagiothecium cavifolium* complex (Bryophyta: Plagiotheciaceae). *Diversity* **2022**, *14*, 633. https://doi.org/10.3390/ d14080633

Academic Editor: Jakub Sawicki

Received: 19 July 2022 Accepted: 3 August 2022 Published: 9 August 2022

Publisher's Note: MDPI stays neutral with regard to jurisdictional claims in published maps and institutional affiliations.



Copyright: © 2022 by the authors. Licensee MDPI, Basel, Switzerland. This article is an open access article distributed under the terms and conditions of the Creative Commons Attribution (CC BY) license (https:// creativecommons.org/licenses/by/ 4.0/). or dense mats [6,10,11]. Stems are ascending to erect or sometimes prostrate [1,6,9,12,13]; julaceous to subjulaceous or rarely complanate-foliate [1,6,7,9–14]. The leaves of *Plagiothecium cavifolium sensu lato* are symmetric or sometimes slightly asymmetric [1,6–8,10,11,13–15]; imbricate or loosely imbricate [1,6–9,12]; concave or slightly complanate [1,7–16]; ovate, ovate-lanceolate to lanceolate [1,6,8–11]; shrunken when dry [6,9] and sometimes plicate when moist [10,11,14]. The leaves are rather small, 1.0–3.0 × 0.3–1.4 mm [1,6,8–11,13,15–17]; the apices are usually acute, shortly apiculate or acuminate [1,6,8,9,13]; margins are entire or seldom with a few denticulations [1,6,7,9–11,14]. The cells from the middle part of the leaf of the analyzed taxon are elongate, almost linear, flexuose to narrowly linear or even linear-rhomboidal [6,8–11], and they reach 40–161 × 7–17 μ m [1,6–15,17].

By comparing the characteristics listed above with the data contained in the diagnosis of *Hypnum cavifolium* [4], it is easy to see that the taxon is now too broadly described and recognized. Thus, taking into account the above facts, research has been undertaken to revise all available types, original materials and diagnoses of all names belonging to *P. cavifolium sensu lato* and to analyze to the fullest possible extent the history of names related to the described taxon.

2. Materials and Methods

2.1. Taxonomic Analyses

Before starting the research, efforts were made to obtain as many as possible of the types and original materials of names currently considered synonyms of *Plagiothecium cavifolium sensu lato*. Thus, it was revised: *Hypnum roeseanum* Hampe (JE04004196, JE04004197, JE04004199, JE04004198); *H. sullivantiae* Schimp. *ex* Sull. (PC0132606, PC0132607, PC0132608); *Leskea flaccida* Brid. (B31076701); *Plagiothecium apiculatum* Sakurai *in sched*. (MAK B115140); *P. attenuatirameum* Kindb. (PC0132687); *P. fujiyamae* Sakurai *in sched*. (MAK 57198); *P. nakajimae* Sakurai (MAK B57158); *P. otii* Sakurai (MAK B16360); *P. roeseanum* fo. *umbrosa* Mönk. (HBG021131); *P. roeseanum* var. *alpinum* Kern (PC0132603); *P. roeseanum* var. *angustirete* Warnst. (JE4004200); *P. roeseanum* var. *japonicum* Cardot (PC0132574); *P. sakuraii* Reimers (MAK B609; PC0132597); *P. sylvaticum* var. *cavifolium* Jur. *in* Rabenhorst (PC0132571); and *P. takahashii* Sakurai (MAK B9398). An attempt was made to see all types and authentic material but was unsuccessful in some cases.

Together with original materials, all available diagnoses of names currently considered as synonyms of *Plagiothecium cavifolium sensu lato* were analyzed, e.g., [4,6,10,11,15,18–49]. Moreover, other types in *Plagiothecium* have been revised and are included in the current study: *P. propaguliferum* Broth. *in sched*. (PC0132610); *P. silvaticum* var. *latifolium* Röll [26] (HBG21134); and *P. succulentum* var. *longifolium* Mönk. (JE 4004211, JE 4004212).

2.2. Statistical Analyzes

Original materials and types were examined morphologically for qualitative and quantitative characteristics. The features were selected taking into account those given in the protologue of *Hypnum cavifolium* as well as the currently most important taxonomic revisions of this genus, e.g., [6,14]. A total of 18 specimens (original materials and types) were examined in detail. From each of them, leaves were torn from the middle part of the stem for further examination. Thus, the following characters were analyzed: symmetry (symmetrical or asymmetrical); concavity (concave or flat); serration (serrate or entire) and the folding of the leaves (longitudinal, transverse or not folded); shape of the apex; the presence of decurrencies and the shape of the cells forming them (rectangular and square or round and inflated); length and width of the cells of the central part of the leaves (in this case, five cells from each leaf were randomly measured and subjected to further analysis) and capsule orientation (erect or inclined).

For statistical analysis of the obtained results, the data were summarized. In the case of qualitative traits, depending on the presence or absence of each feature, they were given the value "0" or "1" ("0" when there is an absence, and "1" if the feature is present). However, in the case of quantitative traits to convert continuous into ordinal data, the

range of variability of a given feature was divided into two equal parts, giving "0" for the lower and "1" for the higher values. Therefore, for the length of the cells whose range of variability of studied specimens is from 25 to 175 μ m, "0" was adopted for values from 25 to 100 μ m, whereas "1" was used for 101–175 μ m. Similarly, for cell width, "0" was adopted for values from 6 to 11 μ m, whereas "1" was adopted for 12–16 μ m.

All source data (Raw data) used in the manuscript are available at the link (https:// drive.google.com/drive/folders/1ZZRoEOiARwqgOyDny0rEw_j7jsN8t44_?usp=sharing, accessed on 18 July 2022). The similarity between the analyzed specimens was calculated in the PAST v. 4.08 program (Øyvind Hammer, Natural History Museum, University of Oslo, Norway); due to the nature of the data (binary data), the Jaccard distance and the UPGMA joining method were used.

3. Results

Plagiothecium cavifolium sensu lato and the history of this name is primarily related with four names: *H. cavifolium, H. sullivantiae, P. orthocladium* and *P. roeseanum*. Nevertheless, over the nearly 200-year history of this taxon, dozens of subspecies, varieties and forms have been described. Most of them are related to the four abovementioned species, the others with, e.g., *P. sylvaticum auct. non* (Brid.) Bruch and Schimp. and *P. denticulatum* (Hedw.) Schimp. In addition, until the mid-twentieth century, a dozen species were described that are now considered synonyms of *P. cavifolium*, including, e.g., *Leskea flaccida, P. attenuatirameum, P. ikegamii, P. insigne, P. otii, P. sakuraii*, and *P. takahashii*. The most important aspects related to the history of the name *Plagiothecium cavifolium sensu lato* are presented below.

3.1. Hypnum cavifolium

Hypnum cavifolium (Figure 1), as *Hypnum cavifolius*, being the basionym of *P. cavifolium*, was described by Bridel [4]. The author described this species as a plant with ovoid, concave, non-serrate leaves, and with elongate and inclined capsules. Additionally, he compared *H. cavifolium* with other taxa, suggesting that the most important features distinguishing this species from others are the julaceous stem and concave, non-serrate leaves [4].

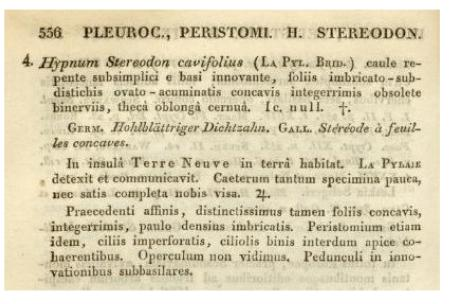


Figure 1. Diagnosis of Hypnum (Stereodon) cavifolium [4].

In the 19th century, the name "cavifolius", as "cavifolium", appears at the varietal level of *Plagiothecium sylvaticum—P. sylvaticum* var. cavifolium Jur. in Rabenhorst [50] and *P. denticulatum—P. denticulatum* var. cavifolium Röll [25], but they appear not to be homotypic with *P. cavifolium*. Nevertheless, at the end of the 19th and at the beginning of the 20th

centuries, it was very quickly replaced by a different name (*P. roeseanum*) and forgotten. This state lasted almost to the end of the 20th century until the revision of *Plagiothecium* by Iwatsuki [6].

Iwatsuki [6] studied original specimens of *Hypnum cavifolium* and pointed out that they are identical to the materials called *P. roeseanum*, and because *H. cavifolium* was published earlier, he proposed a new combination for this taxon—*Plagiothecium cavifolium*. Additionally, Iwatsuki [6] indicated that specimens of *H. cavifolium* are characterized by julaceous stems with overlapping very concave symmetrical leaves. These characteristics correspond to the features given by Bridel [4]. However, Wynns [51] described *P. cavifolium* as small plants with erect stems, and concave and folded leaves with short sporophytes and inclined capsules. Moreover, that author claimed that large creeping forms are also present and may resemble *P. succulentum* with concave leaves.

On the other hand, Iwatsuki [6] characterized *P. cavifolium sensu lato* as plants with more or less julaceous stems, almost symmetrical or sometimes slightly asymmetrical leaves, entire or serrate margins at apex and short costae. This variability is reflected in the forms and varieties proposed by him [6]. One of them is *P. cavifolium* fo. *acuminatum* (Jedl.) Z.Iwats. being a new combination of the form described by Jedlička [10]—*P. roeseanum* fo. *acuminatum* Jedl. (Figure 2). Both Jedlička [10] and Iwatsuki [6] characterized this taxon as plants with non-julaceous stems with slightly concave or practically flat leaves. The analysis of the figures attached to these studies also shows that the leaves are more or less asymmetrical.




Figure 2. Asymmetrical and flat or almost flat leaves of *P. roeseanum* fo. *acuminatum* from Jedlička [11] (changed).

Another combination proposed by Iwatsuki [6] is *P. cavifolium* fo. *otii* (Sakurai) Z.Iwats., which is characterized as non-julaceous plants with slightly concave serrate and long-decurrent leaves. The basionym of this taxon was proposed in the mid-20th century as *P. otii* [46]. Iwatsuki [6] also proposed a new combination for a taxon described in the 19th century, *P. orthocladium*, treating it as a variety—*P. cavifolium* var. *orthocladium*. However, in his revision, he did not characterize it in any way. Wynns [51], on the other hand, described this variety as plants with lustrous and julaceous stems and folded, ovate leaves; sometimes with wide cells. He also used that name to describe "olivaceous, boreal collections with crispate, spreading leaves."

Another combination given by Iwatsuki [6] is related to Ireland's [1] concept, which proposed synonymizing *P. fallax* Cardot and Thér. with *P. roeseanum* (= *P. cavifolium*). Iwatsuki [6] proposed treating this taxon as a variety—*P. cavifolium* var. *fallax* (Cardot and

Thér.) Z.Iwats. However, currently, as indicated by molecular analyzes, *P. fallax* is treated as a separate species unrelated to *P. cavifolium sensu stricto* [3,51,52].

The analysis of the history of names related to *P. cavifolium* ends with a variety proposed at the end of the 20th century—*P. cavifolium* var. *imbricatum* Ukrainska [49]. The author described it as very small, densely foliate plants with imbricate, strongly concave leaves, acute apex and short decurrencies.

3.2. Plagiothecium orthocladium

This species has been described as a plant with densely foliate stems and ovoidlanceolate, concave, non-serrate leaves with inclined capsules. Moreover, the analysis of the attached figure shows that the leaves are symmetrical (Figures 3 and 4) [18]. Five years later, Schimper [19] proposed a new combination for this taxon, treating it as a variety of *Plagiothecium sylvaticum—P. sylvaticum* var. *orthocladium* (Schimp.). Schimp. thus presented a fairly broad understanding of *P. sylvaticum*, which is now a synonym of *P. nemorale* (Mitt.) A.Jaeger. Some 26 years later, Husnot [53] also considered this taxon as a variety—*H. silvaticum* var. *orthocladium* (Schimp.) Husn., whereas Héribaud [34] treated this taxon as a variety of *P. denticulatum—P. denticulatum* var. *orthocladium* (Schimp.) Hérib.

Schimper [19], followed by Lindberg [21], recognized this taxon as a variety of *P. silvaticum* (*nom. illeg. orthogr. pro P. sylvaticum* (Brid.) Bruch and Schimp.) as *P. silvaticum* var. β orthocladum (Schimp.) Lindb. This error was duplicated in many studies and persisted for the next decades, and the name "orthocladum" can be found in, e.g., *Synopsis Muscorum Europaeorum* [20], *Les muscinées d'Auvergne* [34] or *Verhandlungen des Botanischen Vereins der Provinz Brandenburg* [54]. This name, as a variety, even appears with *P. denticulatum* as *P. denticulatum* var. orthocladum (Schimp.) Warnst. [32].

As mentioned above, Schimper [19], Lindberg [21] and Barkman [15] associated this taxon with *Plagiothecium sylvaticum*, treating it as a form—*P. silvaticum* var. *neglectum* fo. *orthocladum* (Schimp.) Barkman. They specified additionally that this plant has leaves shrunken when dry; flat, not serrate, asymmetrical; with long costae and long and wide laminal cells ($130-225 \times 24 \mu m$).

11. PLAGIOTHECIUM ORTHOCLADIUM Nov., dioicum, caespitosum; ramis congestis, erectis densius foliosis; foliis ovalo-lanceolatis, brevi-acuminalis, concavis, integerrimis; capsula cernua ovata, siccitate subcrecta, urceolata, laevi, operculo brevius rostrato, annulo perangusto, peristomio minore, membrana capsulari tenuiore.

Habit. In m. Donnersberg Vogesi inferioris TH. GUMBEL legit auno 1842.

Malur. Aestate.

Tab. X. Differt a *Pl. sylvatico*: statura minori, ramis congestis, ascendentibus haud incurvis (Fig. 1), foliis ovali-ovatis, lanceolato-acnimizatis, acutius apiculatis (2-5), areolatione *Pl. denticulati* (3 b, 3 a), capsula breviore, ovata, cernua, vix supra ramos exserta (1, 1 b, 17, 18), siccitate subcrecta, laevis, vix sub ore constricta (20), peristomio minori (21). Flores masculi (6-11), perichaetium (12-15) et vaginula (16) *Pl. sylvatici*.

Anmerk. Durch die aufrechten, zusammengedrängten Aeste, die kurze, beinahe aufrechte, häufig zwischen den Aesten verborgene Kapsel und durch die bedeutend geringere Grösse, unterscheidet sich diese Art beim ersten Anblick von *PL sylvaticum*.

Ob jedoch diese Charaktere sich konstant erhalten, können wir mit den wenigen, nur an einer Stelle gesämmelten Exemplaren, die uns zu Gebote stehen, nicht mit Gewissheit bestimmen. Rem. Cette nouvelle espèce se distingue au premier abord du Pl. sylvaticum par sa grandeur beaucoup moins considérable, par ses rameaux dressés et plus nombreux, par sa capsule petite, ovale, presque droite et souvent cachée dans le feuillage.

Comme nous n'avons qu'un très-petit nombre d'échantillous de cette monsse à notre disposition, il nous est impossible de décider définitivement si ces estractères sout constants et si cette plante forme une espèce bien distincte dn Pl. sylveticeus.

Figure 3. Diagnosis of Plagiothecium orthocladium [18].




Figure 4. Drawing of Plagiothecium orthocladium [18].

In addition, Kindberg [28], as mentioned by Barkman [15], treated *P. sylvaticum* very widely and considered the described taxon as a variety—*P. silvaticum* var. *orthocladon* (Schimp.) Kindb. However, he made a mistake in his notation, and the orthographic variant "*orthocladon*" has been used and is found, e.g., in Limpricht [40], who considered it a variety of *P. roeseanum*—*P. roeseanum* var. β *orthocladon* (Hampe *ex* Schimp.) Limpr. (Figure 5). This author noted additionally that this taxon is characterized by symmetrical and abruptly narrowed leaves. Thereby, the orthographic variant "*orthocladon*" is repeated in many studies and was used in parallel with "*orthocladum*" for the next decades, e.g., [11,33].

Var. β orthocladon (Br. eur.).

Synonyme: Plagiothecium orthocladium Br. eur. fasc. 48 Mon. p. 15, t. 10 (1851).

Plagiothecium silvaticum var. orthocladium Schimp. Coroll. p. 115 (1856). Habituell der Normalform ganz ähnlich. Aeste aufrecht. Blätter symmetrisch, plötzlich in ein deutliches, breiteres Spitzchen verschmälert. Kapsel kaum über die Astspitzen emporgehoben, geneigt und oval, nicht gefurcht.

Figure 5. Description of *Plagiothecium roeseanum* var. β *orthocladon* [40].

Limpricht's [40] point of view mentioned above of regarding this taxon as a variety is also accepted by Jedlička [10], who stated that *Plagiothecium roeseanum* var. *orthocladon* is a plant, e.g., with dense, green or dark yellow, slightly shiny turf; erect, julaceous and densely foliate stems; symmetrical, broadly ovate, concave leaves, with aa abruptly narrowed non-serrate apex; long and narrow laminal cells and short (to 1/3 of the leaf length) costae. Additionally, Jedlička [10] proposed for this taxon a form—*P. roeseanum* var. *orthocladon* fo. *propaguliferum* Jedl., stating in the description that it is characterized only by the presence of gemmae. Some 13 years later, Pilous *in* Jedlička [48] described a new form for this variety—

P. roeseanum var. *orthocladon* fo. *moravicum* Pilous, thus replacing the fo. *propaguliferum* described by Jedlička [10].

3.3. Plagiothecium roeseanum

Schimper [18] described *Plagiothecium roeseanum* Hampe *ex* Schimp. based on the unpublished *Hypnum roeseanum* Hampe. In the diagnosis that Schimper gave, these plants are characterized by erect, julaceous, slightly flattened stems; ovate-lanceolate, gently imbricate leaves and almost erect capsules (Figure 6).

 PLAGIOTHECIUM ROESEANUM Nou., divicum, dense caespilosum; ramis erectis, subjutaceis, leviter compressis; foliis ovato-lanceolatis, erecto-patentibus siccitate laxe imbricatis; capsula sub- erecta, oblonga, operculo majuscula, convero-conico medio constricto vel e convexa basi obtuse ros- trato, annulo angusto, peristomio Pl. denticulati. Hypnum Roesennum HAMPE mt. Habit. Ad terram arenosam sub Fagis in monte Inselberg Thuringiae cl. A. Roese legit atque nobiscum benevole communicavit. 	
Matur. Augusto.	
Tab. X. Habitus Pl. denticulati var. δ , diversum florescentia dioica, ramis feretioribus, myu- roideis (Fig. 1, 2, 1 b), foliis subimbricatis, ovato-lanceolatis, sensim acuminatis (3), capsula au- gustiore, omnino fere erecta (1 b, 4), operculo majore convexo-conico et in medio substrangulato (5), vel obtuse rostrato (6).	
Anmerk. Unterscheidet sich von Pl. denticulatum var. & hauptsächlich durch die gedrängteren, beinahe dach ziegeligen Blätter, die schlanke, länglich watzenförmige Kapsel mit grösseren, am Grunde bauchigen und meistens in der Mitte eingeschnörten Deckel. Auch diese Art dürfte leicht eine, vielleicht verkömmerte Varietät von Pl. aglecatieum soyu; Pl. deuticulatum ist ähnlichen Abänderungen unterworfen. In die Nähe dieser Art gehört das schöne, von Sutzi- vars als Leskea laeta W. P. Sen, mitgenheilte Pl. Sutlivan- tiae W. P. Sen.	Rem. Le Pl. Rosseanum diffère du Pl. denticulatum var. δ , avec lequel il a au premier aspect le plus de rap- port, par son inforescence dioïque, par sa feuilinison plus serrèe et presque inbriquée, par sa capaule plus grèle, presque cylindrique, par son opercule très-grand, termini par un bec droit ou oblique et souvert étranglé au milieu. De même que la précédente, cette espèce pourrait bien n'être qu'une forme rabourgie du Pl. syloaticum. Dans le voisinage de cette espèce vient se placer le beau Pl. Sullivantiae W. P. Scn., communiqué par Sucta- vant sous le nom de Leskea latela W. P. Scn.

Figure 6. Diagnosis of Plagiothecium roeseanum [18].

Some 25 years after *P. roeseanum* was described, Schimper [20] wrote this taxon as *P. röseanum*. However, this change ("oe" to "ö") is only a Germanization for the double-character "oe" in the word *roeseanum*. This way of writing is quite rare in the literature and appears only in a few studies, e.g., in *Index Bryologicus* [55].

For the next decades, *Plagiothecium roeseanum* was used in the literature, e.g., [10,15,33,37,40,56], thus replacing the earlier described *H. cavifolium* [4]. Nevertheless, the understanding of this taxon by individual researchers varied greatly, e.g., Limpricht [40], Mönkemeyer [37] and Barkman [15] interpreted this taxon very narrowly, describing, e.g., that its turf is dense and glossy; its stems are erect or creeping, julaceous, densely foliate; its leaves are imbricate, concave, symmetrical, and entire (non-serrate); its costae are double, very short, reaching $1/5-\frac{1}{4}$ leaf length with long and narrow cells.

On the other hand, Warnstorf [33] and Jedlička [10] understood this taxon more broadly, sometimes very broadly, but still separately from other species, including *Plagiothecium sylvaticum*. The mentioned researchers reported a very wide range of variability of many taxonomic features of this species, indicating, e.g., that the turf is julaceous or slightly flattened, rarely completely flat; its leaves are mostly symmetrical and very concave or more asymmetrical and less concave and its leaf margins are serrate or not. In Jedlička [10], this concept was particularly reflected in the 21 varieties, forms and subforms of this taxon described by him.

Plagiothecium roeseanum was understood differently by Walther and Molendo [57] and Héribaud [34], who treated it as a variety of *P. sylvaticum*—*P. silvaticum* var. *roeseanum* (Hampe *ex* Schimp.) Hérib. A similar approach was adopted by Lindberg [21] and Jensen [47], except that the first of them wrote the name incorrectly as *P. silvaticum* γ *roesei* (Hampe) Lindb. Thus, the orthographic variant "*roesei*" appeared in many contemporary studies, e.g., [24–28], and the taxon itself was treated as a subspecies—*P. sylvaticum* subsp. *roesei* (Lindb.) Kindb. or a separate species—*P. roesei* (Lindb.) Milde [24] (Figure 7).

480. P. Roesei B. S. (Hypnum Hpe. — Plag. lucens Saut. — P. silvaticum β. cavifolium Jur.). Zweihäusig. In der Grösse mehr dem P. denticulatum, im Zellnetz dem vorigen ähnlich. Aeste drehrund, Blätter sehr hohl, locker auf einander liegend, eiförmig, kurz zugespitzt, mit Doppelrippe, ganzrandig, Zellnetz wie an vorigem, ebenso die Frucht.

Figure 7. Description of Plagiothecium roesei from Milde [24].

In addition, Braithwaite [35] in his *British moss-flora* adopted Lindberg's [21] point of view regarding this taxon as a variety of *Plagiothecium sylvaticum*, as *P. silvaticum* var. β *roesii* (Hampe) Braithwaite. The author also made a mistake in the name of basionym of this species, writing it as *Hypnum roesii* (Hampe) Braithwaite [35].

The end of the 19th and the beginning of the 20th century are the times when many new varieties and forms of *Plagiothecium roeseanum* were described. One of them given by Gravet was *P. roeseanum* fo. *laxa* Gravet *in* Warnstorf, and another by Ruthe [32] was *P. roeseanum* var. *propaguliferum* Ruthe *in* Warnstorf. On the other hand, Warnstorf [33] also treated this taxon as a form but writing it as *P. roeseanum* fo. *propagulifera* (Ruthe) Warnst.

In his studies, Warnstorf [33,54] proposed further varieties of this taxon: *Plagiothecium roeseanum* var. *flagellaceum* Warnst., *P. roeseanum* var. *angustirete* Warnst. and *P. roeseanum* var. *heterophyllum* Warnst. The first two were characterized as plants sometimes with thin, flagellate stems and symmetrical, concave leaves, while *P. roeseanum* var. *heterophyllum* was described as a plant with flattened, but not julaceous stems; asymmetric, less concave, broadly-ovoid leaves and as a plant similar to *P. sylvaticum* and occupying a similar habitat to that species.

Some 21 years later, Mönkemeyer [37] proposed a new combination of the variety (*Plagiothecium roeseanum* var. *flagellaceum*) described by Warnstorf [33], changing its status to *P. roeseanum* fo. *flagellacea* (Warnst.) Mönk. In his description, Mönkemeyer [37] emphasized, as Warnstorf [33] wrote earlier, that these plants are characterized by long, flagellate stems. The combination proposed by Mönkemeyer [37] was adapted by Jedliček [10], but he wrote it as did Warnstorf [33]—*P. roeseanum* fo. *flagellaceum*. Moreover, he proposed a subform for this taxon—*P. roeseanum* fo. *flagellaceum* subfo. *propaguliferum* Jedl., which was characterized only by the presence of gemmae [10].

In the middle of the 20th century Jedlička [10] proposed a change in the status of the varieties described above, e.g., *P. roeseanum* var. *angustirete* as *P. roeseanum* fo. *angustirete* (Warnst.) Jedl.; *P. roeseanum* var. *heterophyllum* as *P. roeseanum* fo. *heterophyllum* (Warnst.) Jedl. and *P. roeseanum* var. *densum* as *P. roeseanum* fo. *densum* (Warnst.) Jedl., where he pointed out that the latter is characterized by, e.g., julaceous, erect stems and very concave, serrate leaves [10].

At almost the same time, Warnstorf [32,33] and Mönkemeyer [36] proposed a new taxon—*Plagiothecium roeseanum* var. *julaceum* Mönk.—which was characterized as a plant with thick, julaceous stems. However, nine years later Cardot [41] also described a taxon with the same name—*P. roeseanum* var. *julaceum* Cardot (Figure 8). Moreover, this author proposed this variety of the described species—*P. roeseanum* var. *japonicum*. A new variety is also given by Podpěra [38]—*P. roeseanum* var. *basalticum* Podp., which more than half a century later he changed its status to the rank of form—*P. roeseanum* fo. *basalticum* (Podp.) Podp., describing that these plants, e.g., have a loose mesh of cells [39]. The following decades brought a new form described by Mönkemeyer [37], *P. roeseanum* fo. *umbrosa* Mönk., which is characterized as a plant with julaceous foliage but almost flattened at the top of stems.

Plagiothecium Rœseanum Br. eur. var. nov. julaceum Card. — A præcedente ramis julaceis, foliisque valde concavis, late ovatis, abrupte apiculatis distinguitur. Habitu *Rhynchostegio murali* Br. eur. subsimite.

Japon : rocher de Zarnishi (n. 3887).

Figure 8. Description of the *P. roeseanum* var. *julaceum, hom. illeg.* from Cardot [41].

The mid-20th century was a time when many new combinations of *Plagiothecium roeseanum* were proposed, with the majority of changes related to transferring taxa at the varietal status to that of form. One of the authors who described many of the types of these new combinations has already been mentioned—Jedlička [10]. His concepts concerned the taxa mentioned above, and also *P. silvaticum* var. *cryptarum* (Renauld and Hérib.) P.Syd. as *P. roeseanum* fo. *cryptarum* (Renauld and Hérib.) Jedl. and *P. sylvaticum* var. *filiforme* Broeck as *P. roeseanum* fo. *filiforme* (Broeck) Jedl. On the other hand, in the case of *P. roeseanum*, Jedlička [10] also proposed a change to *P. röseanum* var. *gracile* Breidler as *P. roeseanum* fo. *gracile* (Breidler) Jedl. He described this taxon as plants with loose turf; delicate, long stems and small non-imbricate leaves [10–30]. Moreover, Warnstorf [33] and Mönkemeyer [37] indicated that it is a montane species; additionally, Mönkemeyer [37] and Jedlička [10] reported that it is characterized by round or almost round decurrency cells.

The next combinations proposed by Jedliček [11] were related to the change in the status of the varieties described by Kern [42] and Meylan *in* Amann [58]. The first concerns the change of status of *Plagiothecium roeseanum* var. *alpinum* Kern to *P. roeseanum* fo. *alpinum* (Kern) Jedl., which he then proposed as a separate species—*P. alpinum* (Kern) Jedl. Both authors described the plants as alpine, with julaceous stems, very wide and very concave leaves and short costae.

The second combination referred to *Plagiothecium roeseanum* var. *subjulaceum* Meylan and its change to the form level—*P. roeseanum* fo. *subjulaceum* (Meylan) Jedl. and its subsequent recognition as an independent species, *P. subjulaceum* (Meylan) Jedl. [11]. Jedlička [10,11] described these plants as dense, yellowish or dark green, slightly shiny turf; with short, julaceous, densely foliate stems and broadly ovoid-lanceolate, very concave and folded leaves. However, 11 years later [48] this species was reduced in rank, and once again it reappeared as *P. roeseanum* fo. *subjulaceum*.

Apart from proposing new combinations, Jedlička [10] described a number of new taxa for *P. roeseanum*, including the new forms: *P. roeseanum* fo. *rigidum* Jedl., which he described as plants with dense, yellowish-green, shiny turf, julaceous, densely foliate stems and very concave, serrate leaves; *P. roeseanum* fo. *tenue* Jedl. (Figure 9) was characterized as creeping, dirty green turf plants, with filamentous, non-imbricate stems and flat leaves [10]. For this taxon, Jedlička [10] also proposed a subform—*P. roeseanum* fo. *tenue* subfo. *propaguliferum* Jedl., which is distinguished only by the presence of gemmae. Some 13 years later, Pilous in Jedlička [48] proposed another subform for this taxon—*P. roeseanum* fo. *tenue* subfo. *gemmicladum* Pilous with which he synonymized *P. roeseanum* fo. *tenue* subfo. *propaguliferum* previously proposed by Jedlička [10].

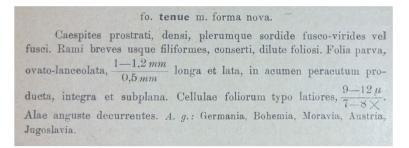


Figure 9. Description of *P. roeseanum* fo. *tenue* from Jedlička [10].

Plagiothecium roeseanum fo. *subdentatum* Jedl. (Figure 10) is yet another form proposed by Jedlička [10]; he characterized this taxon as plants with dense, yellow-green, shiny turf; short, julaceous, densely foliate stems and very concave leaves with a serrate apex. Another taxon at the rank of form proposed by Jedliček [10] is *P. roeseanum* fo. *strenuum* Jedl., in the description of which the author stated that the plants are characterized by dark green, shiny, julaceous and densely foliate turf with large, ovate-lanceolate, concave or nearly flat leaves. Jedlička [10] added that it resembles *P. platyphyllum* Mönk. and proposed a subform—*P. roeseanum* fo. *strenuum* subfo. *propaguliferum* Jedl., stating that it is characterized only by the presence of gemmae [10]. Two years later, Jedlička [11] changed the status of *P. roeseanum* fo. *strenuum* as *P. strenuum* (Jedl.) Jedl. Nevertheless, 11 years later, Pilous *in* Jedlička [48] still distinguished this taxon proposed by Jedlička [10] at the form level, for which Pilous *in* Jedlička [48] proposed a subform—*P. roeseanum* fo. *strenuum* subfo. *moravicum* Pilous.

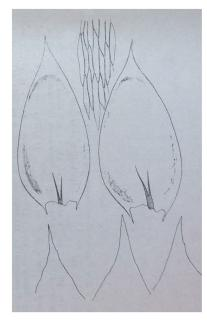


Figure 10. Plagiothecium roeseanum fo. subdentatum, one of the many forms described by Jedlička [10].

The taxa related to *Plagiothecium sylvaticum* and *P. roeseanum* have also been described as related to *P. denticulatum*. Grout [44] treated the latter as a subspecies—*P. denticulatum* subsp. *roeseanum* (Bruch and Schimp.) Grout, which is characterized as plants with julaceous stems and imbricate leaves. Both the abovementioned authors understood *P. denticulatum* quite broadly, but Grout [44] very broadly, because within this species he also included a number of other taxa as subspecies, including *P. sylvaticum*, *P. ruthei*, *P. laetum* and the abovementioned *P. roeseanum*.

3.4. Hypnum sullivantiae

Schimper [18] in *Bryologia Europea* in the paragraph related to *Plagiothecium roeseanum* mentioned the name *P. sullivantiae*. Four years later in the *Manual of the Botany of the Northern United States* [59], this name appears as *Hypnum sullivantiae* Schimp. *ex* Sull., where it is described as having imbricate, ovoid, narrowly pointed leaves with a narrow mesh of cells and erect capsules. Some 22 years later, as *P. sullivantiae* (Schimp. *ex* Sull.) Schimp. *ex* A.Jaeger, the name was moved into *Plagiothecium* [27].

In the next years, this taxon was no longer distinguished as a separate species but more often as a variety of *Plagiothecium sylvaticum*—*P. sylvaticum* var. *sullivantiae* (Schimp. *ex* Sull.) Renauld and Cardot, or of *P. denticulatum*—*P. denticulatum* var. *sullivantiae* (Schimp. *ex* Sull.) Dixon, to function only as a synonym for *P. roeseanum* for the next decades, [1,55].

3.5. Other Taxa

Bridel [4] in *Bryologia universa* described *Leskea flaccida*, stating that this species is characterized by, e.g., folded, rather concave, loosely and imbricate leaves with acuminate apex and elongate and erect capsules. This name was synonymized with *P. cavifolium* by Iwatsuki [6]. However, he did not analyze the original materials of this taxon but only indicated that "*Leskea flaccida* is identical to *P. cavifolium*."

In the following years, a number of taxa currently considered as synonyms of *P. cavifolium sensu lato* were described. Within *P. denticulatum*, the variety *P. denticulatum* var. *Emyurum* Schimp. [18], which Molendo [23] gave as belonging to *P. sylvaticum*—*P. sylvaticum* var. *myurum* (Schimp.) Molendo, was characterized as a julaceous plant. Other taxa associated with *P. sylvaticum* are *P. sylvaticum* var. *pseudoroeseanum* Cardot [41] and *P. sylvaticum* fo. *cavernarum* C.E.O. Jensen [47].

In the *Catalogue of Canadian Plants*, Kindberg *in* Macoun [28] described *Plagiothecium attenuatirameum* Kindb., which is characterized as plants with shiny turf, short stems, concave leaves and short costae. Two years later, Kindberg [29] proposed to change its status to a subspecies of *P. laetum*—*P. laetum* subsp. *attenuatirameum* (Kindb.) Kindb. On the other hand, Grout [44] indicated that this taxon is a form of *P. laetbricola* Schimp., while Ireland [1] and Wynns [51] indicated that the original material of this species is identical to *P. roeseanum* (= *P. cavifolium*).

The last group of species currently considered synonyms of *Plagiothecium cavifolium sensu lato* are the specimens described on the basis of materials from Japan. Two of them were described by Europeans, i.e., Cardot [41]—*P. insigne,* and Reimers [43]—*P. sakuraii*; the other three were proposed by Sakurai [45,46]—*P. otii, P. ikegamii* and *P. takahashii*.

The first of them (*P. otii*) is characterized by flattened foliage; rather asymmetrical, concave, transversely folded leaves; serrate apex; large but variable costae, reaching even half of the length of the leaf and narrowly rhomboidal, rather short cells. *Plagiothecium ikegamii* was characterized as a plant with folded, concave, serrate (at apex) leaves and delicate costae, reaching up to 1/3 of the length of the leaf. Whereas *P. takahashii* was described as a pale green plant with densely, julaceous foliage; strongly concave, symmetrical or asymmetrical, ovate or lanceolate, nonserrate leaves and horizontal capsules.

3.6. Grouping of Taxa and the Taxonomic Implications

As the above list shows, the analyzed taxa sometimes differ diametrically from each other in terms of many, even taxonomically significant, features. Thus, they do not seem to belong to the *Plagiothecium cavifolium* complex. Others, in terms of the features included in the diagnoses, seem to be more or less consistent with the diagnosis of *H. cavifolium*.

In terms of the analyzed features, the original materials and the analyzed names quite easily form distinguishable groups (Figure 11). Nevertheless, in the grouping below, some of them have been omitted due to the lack (for example in diagnoses) of all the necessary information for the analysis data or lack of a possibility to obtain original materials with these names.

The first group includes taxa characterized by julaceous stems; imbricate symmetrical, concave, non-serrate and more or less folded leaves; the cells from the middle part of the leaf larger than 101 µm in length and inclined capsules. This group contains *P. attenuatirameum* (PC0132687), *P. roeseanum (Hypnum roeseanum)* (Figures 11 and 12) (JE04004196, JE04004197, JE04004198, JE04004199), *P. roeseanum* var. *angustirete* (JE4004200) and *P. roeseanum* var. *japonicum* (PC0132574) (Figure 11). On the basis of diagnoses and figures assuming this set of features, in the above group we can also include *P. orthocladium*. The abovementioned features fit perfectly with the diagnosis of *H. cavifolium* and with the description of *P. cavifolium*.

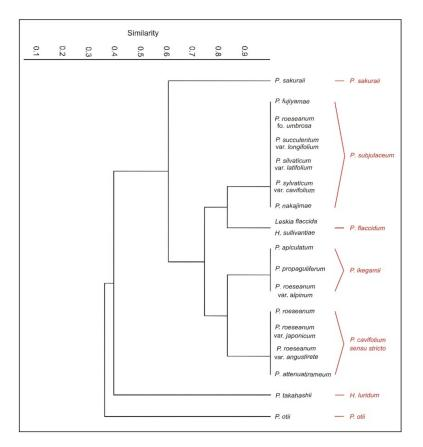


Figure 11. Grouping of the studied specimens using the UPGMA method (Jaccard distance).

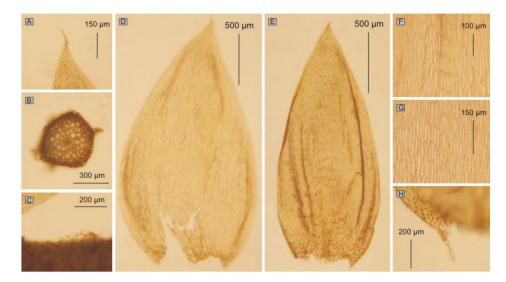


Figure 12. The most important taxonomic features of *Plagiothecium cavifolium* (= *Hypnum roeseanum*): (**A**) leaf apex (*A. Roese*, JE4004199); (**B**) stem cross section (*A. Roese*, JE4004199); (**C**) decurrency cells (*A. Roese*, JE4004199); (D–E) leaves (**D**)—*A. Roese*, JE4004199; (E)—*A. Roese*, JE4004197); (**F**) cells from the upper part of the leaf (*A. Roese*, JE4004197); (**G**) cells from the middle part of the leaf (*A. Roese*, JE4004197); (**H**) cells from the lower part of the leaf (*A. Roese*, JE4004197).

Plagiothecium cavifolium (Brid.) Z.Iwats., J. Hattori Bot. Lab. 33: 360 (1970); *Hypnum* (*Stereodon*) *cavifolium* Brid., Bryologia Universa 2: 556 (1827) ("*cavifolius*"; *Stereodon cavifolius* (Brid.) Brid., Bryologia Universa 2: 824 (1827). Type: in terra habitat in insula Terre Neuve, *La Pylaie* (B-Brid 915).

Plagiothecium roeseanum Hampe *ex* Schimp., Bryologia Europea 5: 193, 504 (Table X) (1851); *Hypnum roeseanum* Hampe *in* Bruch, Schimper and W.Gümbel, Bryologia Europea 5: 193, 504 (1851); *P. sylvaticum* var. *roeseanum* (Hampe *ex* Schimp.) A.W.H.Walther and Moldendo, Laubm. Oberfrank. 177 (1868); *P. denticulatum* var. *roeseanum* (Hampe *ex* Schimp.) Hérib., Mém. Acad. Sci. Clermont-Ferrand, sér. 2, 14: 228 (1899); *P. denticulatum* subsp. *roeseanum* (Hampe *ex* Schimp.) Grout, Moss Fl. N. Amer. 3: 158 (1932). Type: Ad terram arenosam sub *Fagis* in monte Inselberg Thuringiae cl. *A. Roese* legit atque nobiscum benevole communicavit (JE04004196!, JE04004197!, JE04004198!, JE04004199!).

Plagiothecium orthocladium Schimp., Bryologia Europea 5: 193, 504 (Table X) (1851); *P. sylvaticum* var. *orthocladium* (Schimp.) Schimp., Corollarium Bryologiae Europaeae 115 (1856); *Hypnum sylvaticum* var. *orthocladium* (Schimp.) Husn., Fl. Mousses Nord. Ouest (ed. 2) 149 (1882); *P. roeseanum* var. *orthocladium* (Schimp.) Limpr., Laubm. Deutschl. 3: 262 (1897); *P. denticulatum* var. *orthocladium* (Schimp.) Hérib., Mém. Acad. Sci. Clermont-Ferrand, sér. 2, 14: 229 (1899); *P. sylvaticum* fo. *orthocladium* (Schimp.) Barkman, Phytosociol. Ecol. Cryptog. Epiphytes 619 (1958); *P. cavifolium* var. *orthocladium* (Schimp.) Z.Iwats., J. Hattori Bot. Lab. 33: 371 (1970). Type: In m. Donnersberg Vogesi inferioris, *Th. Gumbel* legit auno 1842 (*n.v.*).

Plagiothecium attenuatirameum Kindb., Catalogue of Canadian Plants, Part VI, Musci 277 (1892); *P. laetum* subsp. *attenuatirameum* (Kindb.) Kindb., Canad. Rec. Sci. 6(2): 72 (1894). Type: Canada, Québec, Chelsea in Gilmour's Park, on rock, *J. Macoun* 417, 6 September 1889, herb. *I. Thériot* (PC0132687!).

Plagiothecium roeseanum var. *angustirete* Warnst., Verh. Bot. Vereins Prov. Brandenburg 42: 214 (1900); *P. roeseanum* fo. *angistirete* (Warnst.) Jedl., Spisy Přír. Fak. Masarykovy Univ. 308: 39 (1948). Type: Germany, Brandenburg, Chorin (Mark), Hohlweg am Bach, am Waldhohlwege im "Forstarten" mit *Eurhynchium schleicheri*, *L. Loeske*, 10 Sep. 1899, herb. *H. Dohl* (JE4004200!).

Plagiothecium roeseanum var. *japonicum* Cardot, Bull. Soc. Bot. Genève, sér. 2, 4: 385 (1912). Type: Japan, Aomori Pref., *Faurie 408 ("P. silvaticum* var. *orthocladum* Sch."), herb. J. *Cardot* (PC0132574!); idem, *Faurie 418*; Kanita, *Faurie 1812*; Hirosaki, *Faurie 1878*; Osorezan, *Faurie 2104*; château d'Akita, *Faurie 2904*; Nayoro, *Faurie 3078 in parte*; Sambongi, *Faurie 3190*; Otaru, *Faurie 3753*; Tobetsu, *Faurie 3761* (KYO).

Taking into account the analyzed features, *P. propaguliferum* (PC0132610) (Figure 13) could be considered a new synonym for *P. cavifolium sensu lato*; however, the difference from the diagnosis of *H. cavifolium* confirms the legitimacy of excluding this name from the described complex. Additionally, with *P. apiculatum* (MAK B115140) and *P. roeseanum* var. *alpinum* (PC0132603), they form another group of specimens characterized by symmetrical, concave, more or less folded leaves, with cells of the central part of the leaf longer than 101 μ m. However, these specimens differ from the previous group in the serration of the leaf apex. Assuming this set of features, for this group we can also include *P. ikegamii, P. roeseanum* fo. *rigidum, P. roeseanum* fo. *subdentatum, P. roeseanum* fo. *alpinum* and *P. alpinum*. Thus, taking into account the analysis of original materials and diagnoses, we propose to resurrect *P. ikegamii* as a separate species and consider the other taxa mentioned above as its synonyms.

Plagiothecium ikegamii Sakurai, Botanical Magazine (Tokyo), 62: 113, f. 3. (1949). Type: Japan, Etigo Prov., Mt. Renge, ad terram, ca. 2200 m, Y. *Ikegami 11270*, herb. *K. Sakurai 16336*, August 1949; Shinano Prov., Mt. Shirouma, 2500 m, N. *Takaki in herb. K. Sakurai 16368*, August 1949 (*n.v.*).

Plagiothecium roeseanum var. *alpinum* Kern, Jahresber. Schles. Ges. Vaterl. Cult. 91(2b): 64 (1914); *P. roeseanum* fo. *alpinum* (Kern) Jedl., Spisy Přír. Fak. Masarykovy Univ. 308: 37 (1948); *P. alpinum* (Kern) Jedl., Spisy Přír. Fak. Masarykovy Univ. 318: 5 (1950). Type: Italy, Felsritzen des Cruschettapasses an der Schweizer Grenze, 2300 m, *F. Kern*, 30 July 1913 (PC0132603!).

Plagiothecium roeseanum fo. *rigidum* Jedl., Spisy Přír. Fak. Masarykovy Univ. 308: 37 (1948). Type (authentic specimens cited in *Jedlička* 1961): Moravia, Jeseníky, Švýcárna, 1300 m, ster., *J. Podpěra*, H. M. B.; Brno, Bílovice, cfr., *K. Doležal*, H. U. B., s. *P. denticulatum*; Adamov, in conc. riv. Kateřinský, ster., *J. Jedlička*, H. J.; Slovakia, Vysoké Tatry, Štrbské Solisko, in *Calamagrostideto villosae*, solo granitico, 1385 m, ster., Krajina, H. U. P., sub *P. denticulatum* (*n.v.*).

Plagiothecium roeseanum fo. *subdentatum* Jedl., Spisy Přír. Fak. Masarykovy Univ. 308: 38 (1948); *P. subdentatum* (Jedl.) Jedl., Spisy Přír. Fak. Masarykovy Univ. 318: 5 (1950). Type (authentic specimens cited in *Jedlička* 1961): Moravia, Jeseníky, ster. cum *Desmatodon, Frank* H. P., Inter. p. Dalečín et Jimramov, 500 m, ster., *J. Podpěra*, H. P.; Carp. occid., *Rožnov*, s. m. Radhošt, versus Kluzov, ster., *J. Podpěra*, H. P.; Turcia, Salonichi, Kartaš-dagh, 1200 m, ster., *J. Podpěra*, H. P. (*n.v.*).

Plagiothecium propaguliferum Broth., *in sched*. Basis: Japan, Sendai, Y. *lishiba*, July 1907, herb. *J. Cardot*, *I. Thériot* (PC0132610!).

Plagiothecium apiculatum Sakurai, *in sched*. Basis: Japan, Niigata Pref., Toyanao, Y. *Ikegami* 4256, 2 Apr. 1942 (MAK B115140!).



Figure 13. The most important taxonomic features of *P. propaguliferum*: (**A**,**B**) leaf; (**C**) leaves apex; (**D**) cells from the middle part of the leaf; (**E**) stem cross section (all from *Y. lishiba*, PC0132610).

The quantitative and qualitative characteristics of the original materials also indicate that *P. sylvaticum* var. *latifolium* (HBG21134) and *P. succulentum* var. *longifolium* (JE 4004211, JE 4004212) can be synonymous with *P. cavifolium sensu lato*. However, compared to the diagnosis of *H. cavifolium*, the morphological diversity of these taxa confirms the legitimacy of excluding them from the described complex. The abovementioned specimens, together with *P. fujiyamae* (MAK 57198), *P. nakajimae* (MAK B57158), *P. roeseanum* fo. *umbrosa* (Figure 14) (HBG021131), *P. succulentum* var. *longifolium* (JE 4004211, JE 4004212) and *P. sylvaticum* var. *cavifolium* (PC0132571) form one group of specimens characterized by julaceous stems; imbricate, symmetrical, strongly concave, non-serrate and more or less folded leaves and with inclined capsules. However, they are distinguished from the first group by shorter cells, the length of which does not exceed 100 µm. Assuming this set of features to the above group, we can also include *P. roeseanum* var. *subjulaceum*, *P. roeseanum* fo. *subjulaceum*, and *P. subjulaceum*. Thus, taking into account the analysis of original materials and diagnoses, we propose to resurrect *P. subjulaceum* as a separate species and consider the other taxa mentioned above as its synonyms.

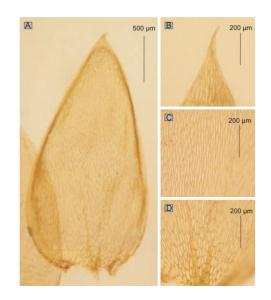


Figure 14. The most important taxonomic features of *Plagiothecium subjulaceum*: (**A**) leaf; (**B**) leaf apex; (**C**) cells from the middle part of the leaf; (**D**) cells from the lower part of the leaf (all from *R*. *Schmidt*, HBG021131).

Plagiothecium subjulaceum (Meyl.) Jedl., Spisy Přír. Fak. Univ. Masarykovy Univ. 318: 5 (1950); *P. roeseanum* var. *subjulaceum* Meyl. *in* J.J. Amann, Fl. Mouss. Suisse 2: 328 (1918); *P. roeseanum* fo. *subjulaceum* (Meyl.) Jedl., Spisy Přír. Fak. Masarykovy Univ. 308: 38 (1948). Type: No type was specified.

Plagiothecium roeseanum fo. *umbrosa* Mönk., Laubm. Eur. 863 (1927). Type: Germany, Thüringen, Finsteres Loch, *Rich Schmidt Lips.*, 20 June 1916 (HBG021131!).

Plagiothecium sylvaticum var. *cavifolium* Jur. *in* Rabenhorst, Bryotheca Europaea 16: 765 (1864). Type: *Bryotheca europaea 765*, Auf nacktem Boden in Buchenwäldern auf Nagelfluhe am Mönchsberge bei Salzburg, *Sauter* (als. *Plag. Lucens* Sauter n. sp.), distrib. *L. Rabenhorst* (FH220150, MO406590, PC00132571!).

Plagiothecium silvaticum var. *latifolium* Röll, Deutsche Bot. Monatsschr. 9: 131 (1891), *non* Cardot, Bull. Soc. Bot. Genève, sér. 2, 4: 385 (1912), *hom. illeg.; P. sylvaticum* var. *latifolium* Röll, Hedwigia 56: 229 (1915), *hom. illeg.* Type: Germany, Thuringia, im Werrthal bei Plankenburg an der hohen Schlaufe bei Ilmenau, *J. Röll* (HBG21134!).

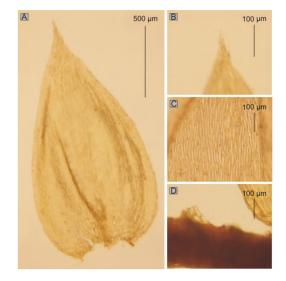
Plagiothecium succulentum var. *longifolium* Mönk., Laubm. Eur. 863, f. 206b (1927); *P. sylvaticum* fo. *longifolium* (Mönk.) C.E.O.Jensen, Skand. Bladmossfl. 495 (1939); *P. succulentum* fo. *longifolium* (Mönk.) Jedl., Spisy Přír. Fak. Masarykovy Univ. 308: 42 (1948). Lectotype (designated here): Germany, Thüringen Wald, am Simmetsberg im Ungeheuren Grund, *Hess*, Aug. 1872 (JE 4004211!), isolectotype: Germany, Thüringen, Annathal bei Eisenach, *Hess*, Aug. 1872 (JE 4004212!).

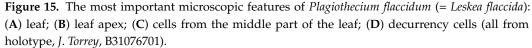
Plagiothecium fujiyamae Sakurai, *in sched*. Basis: Japan, Aokigahara, Fuji, Yamanashi Pref., *T. Maede* 1462, 9 Nov. 1950, herb. *K. Sakurai* (MAK 57198!).

Plagiothecium nakajimae Sakurai, *in sched*. Basis: Japan, Chichinu, Nagano, 6 Nov. 1951, herb. *K. Sakurai* 761 (MAK B57158!).

The next group is created by *Leskea flaccida* (B31076701) (Figure 15), and it represents materials with julaceous stems; imbricate, symmetrical, concave, more or less folded leaves; with the cells of the central part of the leaf shorter than 150 μ m. It differs from the rest of the groups by erect capsules. Taking this set of features as a determinant, the analysis of original materials also allows the inclusion in this group of *H. sullivantiae* (PC0132606, PC0132607, PC0132608) and *P. sullivantiae*, while the analysis of diagnoses of individual names also allows the inclusion of *P. roeseanum* var. *orthocladon* fo. *propaguliferum* and *P. roeseanum* var. *orthocladon* fo. *moravicum*. Taking the above into account, we propose a new

combination for this taxon *Plagiothecium flaccidum* (Brid.) G.J.Wolski and W.R.Buck comb. nov., and we propose to consider the abovementioned names as synonyms of this taxon.





Plagiothecium flaccidum (Brid.) G.J.Wolski and W.R.Buck, comb. nov. *Leskea flaccida* Brid., Bryologia Universa 2: 308 (1827). Type: In Republica Massachusets Americae Foedewatae circa Noveboracum in rupis habitat, caespitosa, caespitum basi e congerie caulium veterarnorum marcescentium constante, *Torrey* 67, 1820 (B31076701!).

Hypnum sullivantiae Schimp. *ex* Sull., Manual (ed. 2) 680 (1856); *Plagiothecium sullivantiae* (Schimp. *ex* Sull.) Schimp. *ex* A.Jaeger, Ber. Thätigk. St. Gallischen Naturwiss. Ges.t 1876–77: 450 (1878); *P. sylvaticum* var. *sullivantiae* (Schimp. *ex* Sull.) Renauld and Cardot, Rev. Bryol. 20: 22 (1893). Type: Ohionis et Novae Angliae, in rupium fissuris terra impletis, *Musci Boreali-Americani 355* (PC0132606!, PC0132607!); idem Herb. *M. Bizot 13157* (PC0132608!).

Plagiothecium roeseanum var. *orthocladon* fo. *propaguliferum* Jedl., Spisy Přír. Fak. Masarykovy Univ. 308: 39 (1948), *hom. illeg., non* (R.Ruthe) Jaap, Verh. Naturwiss. Vereins Hamburg, ser. 3, 7: 36 (1900); *P. roeseanum* var. *orthocladon* fo. *moravicum* Pilous *in* Jedlička, Spisy Přír. Fak. Univ. v Brně 422: 214 (1961), *nom. nov*. Type: Moravia, conv. flum. Oslava, ster., *Latzel*, H.L., observavi (*n.v.*).

The analysis of the diagnoses of the remaining taxa also shows that this respect of features differs significantly from the diagnosis of *H. cavifolium*. Sometimes the differences are importance and basic. Thus, some of the analyzed names were described as not julaceous and characterized by flat, more or less asymmetrical leaves. Taking these features as diagnostic, the analysis of protologues in this group allowed the inclusion of *P. roeseanum* fo. *acuminatum*, *P. cavifolium* fo. *acuminatum*, *P. roeseanum* fo. *Tenue* and *P. roeseanum* fo. *tenue* subfo. *propaguliferum*. Taking into account the above and the fact that the oldest name for this group is *P. roeseanum* fo. *tenue*, we propose a new combination for this taxon—*Plagiothecium tenue* (Jedl.) G.J.Wolski and W.R.Buck comb. nov. and we propose to consider all the abovementioned taxa as synonyms of this species.

Plagiothecium tenue (Jedl.) G.J.Wolski and W.R.Buck comb. nov.; *P. roeseanum* fo. *tenue* Jedl., Spisy Přír. Fak Masarykovy Univ. 308: 38 (1948). Type (authentic specimens cited in Jedlička 1961): Silesia, Cuidowa, Steinberg, ster. *Paul*, H.M.B.; Bohemia, Beroun, Skryje, in decl. Vosník col. ster., *Šmerda*, H. Š. (sub *P. denticulatum*). Moravia, Jeseníky, Quarklöcher, pr. Brummlitz, ster. una cum *Barbula rigida* et *Fissidens pusillus*, *Latzel*, H. L.; Voskovice, in silva umbrosa pr. oppid, 300 m, ster., *Doležal*, H. P.; Brno, Kuřím, ad col.

Baba, ster. *Doležal*, H. M. B. (sub *P. denticulatum*); Kůňku pr. Obora, str., *Podpěra*, H. P.; Mor. Krumlov, ad rup. perm., 300 m, ster. *Podpěra*, H. M. B.; Carp. occid., in m. Ondřejník, pr. Frýdlant, ster., *Podpěra* H. P.; in m. Lysá in conv. riv. Mazák, ster., *Podpěra*, H. P.; Rajnochovice, Pomsko, ster., *Podpěra*, H. P.; Rychtářov, in conv., V. Haná, ster., *Podpěra*, H. P.; Unčov, cataract. Řešovský, ster., *Podpěra*, H. P. Austria. Koralpe, Theisseneppergraben, solo granit., 800 m, ster., *Latzel*, H. L.; Pressinggraben, ster. *Latzel*, H. L. (s. *P. Roeseanum gracile*). Jugoslavia, Surdulica, in conv. Vrla reka, ster. *Podpěra*, H. P.; Vrane-Kazandžol, ster., *Podpěra*, H. P (*n.v.*).

Plagiothecium roeseanum fo. tenue subfo. propaguliferum Jedl., Spisy Přír. Fak. Masarykovy Univ. 308: 38 (1948), hom. illeg.; P. roeseanum subfo. gemmicladum Pilous, Spisy Přír. Fak. Univ. v Brně 422: 212 (1961), nom. nov. Type (authentic specimens cited in Jedlička 1961): Suecia, Skåne, Bokeberg, ster., Möller, H. M. B. Germania, Sachsen, Plauen, ad saxa umber. in conv. Elstertal, ster., Stolle, H. P. (planta pulcherima!!). Austria, Saualpe, Pöllinggraben, cfr., Latzel, H. L. Wien, ad arcem Greifenstein, 300 m, cfr., Baumgartner, Krypyog. exsicc. M. N. no. 1788a, H. M. P. Bohemia, Praha, Hasenburg, 250 m, ster., Bauer; Musc. eur. exsicc. no. 1311, H. P., H. M. B., H. M. P., H. U. B. (sub P. Roeseanum fo. gracilescens) Bauer in sched.; Řevnice, ster. *Podpěra*, H. P. (sub *P. denticulatum*). Nové Město n. Met. ad rup. fyllit. Peklo, ster., Šmaeda, H. Š.; Berno, Skryje, ster., cum Anomodon attenuatus et Mnium cuspidatum, Smaeda, H. S. (sub P. denticulatum propaguliferum); Tusset, 1000 m, ster., Podpěra, H. P. (sub P. denticulatum). Moravia, Jeseníky, Švýcárna, ster. 1300 m, Podpěra, H. P.; Hokšár, ster., Podpěra, H. P.; Brno, pr. arcem Veveří, ster., Podpěra, H. P.; in conv. Bílý potok, sup. Hluboké, ster. Podpěra, H. P. (sub P. Roeseanum umbrosum); Adamov, in conv. riv., Josefovský, ster., Podpěra, H. P.; in conv. rivuli Kateřinský potok, ster., J. Müller, H. U. B.; ad rup. syenit. in conv. flum. Svitava, inter Adamov et Blansko, ster., Podpěra, H. P.; Rousínov, Vítocický žleb, Podpěra, H. P. (sub P. Roeseanum gracile fo. tenullum) Podp. in sched.; Mor. Krumlov, ad rup. perm., 300 m, ster., Podpěra, H. P.; Carp. occid., ad ped. m. Lysá Hora, pr. Staré Hamry, ster., *Podpěra*, H. P.; in m. Hostýn, ster., *Podpěra*, H. P (*n.v.*).

Plagiothecium roeseanum fo. acuminatum Jedl., Spisy Přír. Fak. Masarykovy Univ. 308:
40 (1948); P. cavifolium fo. acuminatum (Jedl.) Z.Iwats., J. Hattorii Bot. Lab. 33: 363. (1970).
Type (authentic specimens cited in Jedlička 1961): Austria, Arlingsgraben, ster., Latzel, H. L. Bohemia, Praha, ad rup. lydit., 200 m, ster., Šmarda, H. Š.; Babka pr. Řevnive, 400 m, Bauer, Bryoth. Bohem. no 255, H. U. P., H. Š., H. M. P. (sub P. roeseanum typicum), Mladá Boleslav, in conv. Choboty, cfr., Podpěra, H. P. Moravia, Jeseníky, Dolní Lipová, ster., Latzel, H. L.; in conv. riv. Seifen pr. Vernířovice, 800 m, ster., Podpěra, H. P.; Znajmo, Eisleiten pr. Varanoc, ster., Podpěra, H. P.; Senohrady, ad rup., ster., Podpěra, H. P.; Unčov, ad cataract. Řešovský, 400 m, ster., Podpěra, H. P. Slovakia, Babia Góra, ad lignus putr., ster., Šmerda, H. Š. (sub P. silvaticum longifolium); Bielské Tatry, in conv. Havran, 1100 m, cum Blepharostoma trichophyllum, ster., Šmerda, H. Š (n.v.).

An analysis of original materials of *P. otii* (MAK B16360) shows that they are the most different from the previously described groups. Leaves of this specimen are symmetrical or asymmetrical, concave, strongly folded, and strongly serrate at the apex, with quite wide and long cells 100–170 (M 137) \times 10–12 µm (M 11) and with very long decurrencies composed of rectangular cells. These features exclude the tested material from the described complex. However, compared to all species of the Northern Hemisphere, this material constitutes a unique set of features. Thus, we propose the resurrection of *P. otii* (Figure 16) as a separate species.

Plagiothecium otii Sakurai, Botanical Magazine (Tokyo) 62: 113, f. 5 (1949); *P. cavifolium* fo. *otii* (Sakurai) Z.Iwats., J. Hattori Bot. Lab. 33: 363 (1970). Type: Japan, Prov. Iyo, Mt. Ishizuti, K. Oti, 8 Aug. 1949, herb. *K. Sakurai 3388* (holotype: MAK B16360!).




Figure 16. The most important taxonomic features of *P. otii*: (**A**,**B**) leaves; (**C**) cells from the upper part of the leaf; (**D**) cells from the middle part of the leaf; (**E**) cells from the lower part of the leaf (all from the holotype, *K. Oti*, MAK B16360).

Analysis of the original collection of *P. sakuraii* (MAK B609; PC0132597) allows the observation that this specimen is characterized by symmetrical, folded, concave and serrate leaves. However, it differs from the abovementioned taxa in the length and width of cells from the central part of the leaf [87.5–150 (M 119) \times 7–10 (M 8.5) µm]. Moreover, detailed analysis of this material showed that the leaf apices are eroded (Figure 17). These features exclude the tested material from the described complex; thus we propose to resurrect *P. sakuraii*.

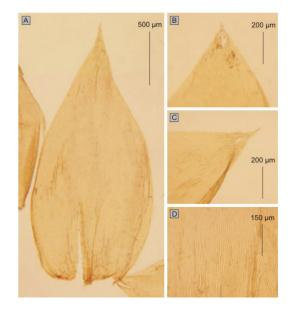


Figure 17. The most important taxonomic features of *Plagiothecium sakuraii*: (**A**) leaf; (**B**,**C**) leaf apices; (**D**) cells from the middle part of the leaf (all from *H. Reimers*, *P. sakuraii* MAK B609).

Plagiothecium sakuraii Reimers, Bot. Jahrb. Syst. 64: 554, 21 f. 3,4 (1931). Lectotype (designated here): Japan, Honsho, Prov. Hitachi, Mt. Tsukuba, an feuchten Felsen, *K. Sakurai* 609, May 1921, herb. *K. Sakurai* (PC0132597!), isolectotype: (MAK B609!).

The other analyzed names differ even more from the diagnosis of *Hypnum cavifolium* and should be excluded not only from the *P. cavifolium* complex but also (in one case) even from *Plagiothecium*.

Analysis of original collections of *P. takahashii* (MAK B9398) (Figure 18) showed that the leaves of this specimen are strongly rolled; the cells are short and narrow

25–55 (M 40) × 6–8 (M 7) μ m; the stems have multiple layers of thick-walled epidermal cells; pseudoparaphyllia are present on the stems. These features not only exclude the analyzed material from *P. cavifolium sensu lato*, but also from the entire genus *Plagiothecium*. However, this set of features clearly indicates that this material belongs to *Hygrohypnum luridum* (Hedw.) Jenn. Thus, we propose to consider *P. takahashii* as a new synonym for this species.

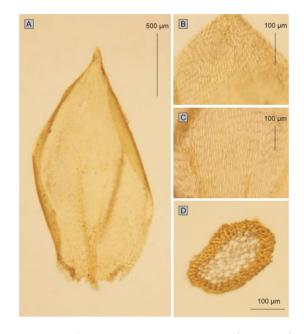


Figure 18. The most important taxonomic features of *Hygrohypnum luridum* (= *P. takahashii*): (**A**) leaf; (**B**) cells from the upper part of the leaf; (**C**) cells from the middle part of the leaf; (**D**) stem cross section (all from the holotype, *K. Sakurai*, MAK B9398).

Hygrohypnum luridum (Hedw.) Jenn., Manual Mosses W. Pennsylvania 287 (1913).

Plagiothecium takahashii Sakurai, Bot. Mag. (Tokyo) 51: 79 (1937), *syn. nov*. Type: Japan, Miyazaki Pref., Mt. Sobo, 24 June 1935, *H. Takahashi 108*, herb. *K. Sakurai 9398* (holotype: MAK B9398!).

Due to the set of features, the next analyzed names also cannot be classified as *P. cavifolium sensu lato*. Characters such as the asymmetric, broadly ovate leaves with long and wide cells described for *P. sylvaticum* var. *neglectum* fo. *orthocladum*, *P. roeseanum* var. *heterophyllum* and *P. roeseanum* fo. *heterophyllum* bring to mind the recently reintroduced *P. longisetum* Lindb. This is also confirmed by quantitative features and figures.

Plagiothecium longisetum Lindb., Contr. Fl. Crypt. As., Acta Soc. Sci. Fenn. 10: 232 (1872). Type: Japan, ad Nikosan ins. Kiusiu, [fertile], 16 Junii 1863, *S.O. Lindberg s.n.* (lectotype: H-SOL 1563 011!, isolectotype: PC00132572!, S-B160017).

Plagiothecium roeseanum var. heterophyllum Warnst., Krypt.-Fl Brandenburg, Laubm. 814 (1906), syn. nov.; P. roeseanum fo. heterophyllum (Warnst.) Jedl., Spisy Přír. Fak. Masarykovy Univ. 308: 40 (1948). Type: Germany, Brandenburgia, Neurippen, Ruppin, auf Waldboden, Böschungen im "Flössergrunde", C. Warnstorf; Westprignitz, Forsthaus "Alte Eiche", auf Waldboden am Standort von Osmunga regalis, Janzen and C. Warnstorf; Wittenberge, Westprignitz, am Grunde eines Baumstammes, "Krauses Brack", C. Warnstorf; Ratzburg, Buchenwälder, Prahl. Poland, Świnoujście, Weg nach Corswant, R. Ruthe (n.v.).

P. sylvaticum var. *neglectum* fo. *orthocladum* Barkman, *nom. inval.*, Buxbaumia 11: 23 (1957), *syn. nov.* Type: no type was specified.

Whereas *P. röseanum* var. gracile and *P. roeseanum* fo. gracile, described as montane plants characterized by, e.g., loose turf with small, distant foliage and with round or

almost round decurrency cells. This set of characteristics brings to mind *P. denticulatum* var. *obtusifolium* (Turner) Moore or other taxa belonging to the *P. denticulatum* complex.

However, it was not possible to obtain the original materials to verify this hypothesis. Thus, the conducted research, the analysis of all original materials, available diagnoses and the history of the described taxon show that the *Plagiothecium cavifolium* complex consists of *P. cavifolium* (= *P. cavifolium sensu stricto*), *P. flaccidum*, *P. ikegamii*, *P. tenue*, *P. subjulaceum*, *P. sakuraii* and *P. otii*.

Additionally, the research allowed us to propose *P. takahashii* as a new synonym for *Hygrohypnum luridum*, whereas *P. sylvaticum* var. *neglectum* fo. *orthocladum*, *P. roeseanum* var. *heterophyllum* and *P. roeseanum* fo. *heterophyllum* are proposed as new synonyms for *P. longisetum*.

The key for species belonging to the P. cavifolium complex

1. Leaves with an eroded apex ... *P. sakuraii*.

1'. Leaves without an eroded apex ... 2.

2. Symmetrical and asymmetrical leaves on the stem ... P. otii.

2'. Stem leaves symmetrical or separately slightly asymmetrical ... 3.

3. Turf julaceous; leaves imbricate, symmetrical, concave; more or less folded ... 4.

3'. Turf not julaceous, leaves little or not at all imbricate, flat and not folded ... P. tenue.

4. Capsules inclined ... 5.

4'. Capsules erect ... *P. flaccidum*.

5. Leaves not serrate ... 6.

5'. Leaves serrate ... P. ikegamii.

6. The cells from the middle part of the leaf to 101 μ m in length ... *P. cavifolium sensu stricto*.

6'. The cells from the middle part of the leaf more than 101 μ m in length ... **P.** subjulaceum.

4. Discussion

The current taxonomic status of species in *Plagiothecium* Schimp. is undoubtedly influenced by the generic history. Since the mid-20th century in North America, Asia and Europe, *Plagiothecium* has been the subject of quite detailed studies [1,6,7,10,11,48]. This period can be divided into two stages, the first represented by Jedliček's revisions [10,11,48], who described several dozen taxa at the rank of species, subspecies, varieties, forms and subforms among the European species of this genus. The second period is represented by later bryologists—Ireland [1,7] and Iwatsuki [6]—who synonymized most of these and a number of other taxa.

In the entire Northern Hemisphere, this second period not only led to a very significant reduction in the number of species recognized in *Plagiothecium* [9,14,60–62], but also resulted in the fact that some of them (e.g., *P. curvifolium*, *P. nemorale*) turned out to be too widely described and proved to be complexes. Many bryologists, [9,12,14], have written about the outstanding infraspecific variability of *Plagiothecium* taxa, but Ireland's [1,7] and Iwatsuki's [6] concepts persisted in North America, Asia and Europe for almost the next half century [8,9,14,60–62].

Like the taxa mentioned above, *Plagiothecium cavifolium sensu lato* was also described as extremely variable [8,9,12,14]. This variability concerned not only qualitative and quantitative features related to the size or color of the plant, [1,6–12], but also considered to be the most taxonomically significant, including symmetry, concavity, leaf serration, dimensions of the cells and orientation of the capsule [1,7–16]. Thus, comparing the data published in the above-cited articles with the features included in the diagnosis of *Hypnum (Stereodon) cavifolium* [4], which is the basionym of *P. cavifolium*, it is easy to notice that most of characteristics exclude the taxon described by Bridel [4].

On the other hand, as shown by the latest studies of species from *Plagiothecium*, supported by DNA analysis [52,63–65], all the abovementioned features, are useful traits

to separate closely related taxa from each other [63–65]. Thus, modern analysis methods confirm their highly effective taxonomic utility.

The conducted research within *Plagiothecium cavifolium sensu lato* allowed us to describe groups that differ, among others, in arrangement of leaves on the stem. Most of the specimens were characterized by julaceous stems and imbricate leaves (e.g., *P. cavifolium sensu stricto, P. flaccidum, P. ikegamii, P. subjulaceum*); others are characterized as plants with non-julaceous stems and non-imbricate leaves (*P. tenue*). Similar differences can be observed in closely related Northern Hemisphere species, e.g., *P. denticulatum* and *P. schofieldii* G.J.Wolski and W.R.Buck or *P. cavifolium sensu stricto* and *P. nemorale*. In both of these cases, *P. schofieldii* and *P. cavifolium* are characterized by strongly julaceous and imbricate leaves, while the other two species are characterized by more flattened foliage and less imbricate leaves [3,9,12,14,63].

The characteristics related to leaves, such as symmetry, concavity and serration, are the next important features that distinguish taxa described within *P. cavifolium sensu lato*. These characteristics are important, and even Bridel [4] indicated them in the diagnosis as distinguishing *H. cavifolium* from other species. Most taxa within *P. cavifolium sensu lato* (e.g., *P. cavifolium sensu stricto*, *P. flaccidum*, *P. ikegamii*, *P. sakuraii*, *P. subjulaceum*) are characterized by a clearly symmetrical leaf, while others (*P. otii*, *P. tenue*) have more or less asymmetric leaves. This feature makes it quite easy to distinguish other closely related species, such as *P. longisetum* and *P. nemorale* or *P. angusticellum* G.J.Wolski and P.Nowicka-Krawczyk and *P. nemorale*. In the above case, *P. longisetum* and *P. angusticellum* have asymmetrical leaves, while *P. nemorale* has clearly symmetrical leaves, [3,9,12,14,63].

Although the leaf of *Plagiothecium* species (apart from the costae) consists of one layer of cells, the concavity of the leaves often plays a fairly important role in distinguishing individual species. For *H. cavifolium* described by Bridel [4], this feature is so important that it influenced its name. Among *P. cavifolium sensu lato*, most species (*P. cavifolium sensu stricto*, *P. flaccidum*, *P. ikegamii*, *P. otii*, *P. sakuraii*) are characterized by concave leaves, while others (*P. subjulaceum*) are flat. Thus, it makes it possible to distinguish the latter from the others. The cases of *P. nemorale* and *P. angusticellum* or *P. nemorale* and *P. cavifolium sensu stricto* are similar. These closely related species differ in leaf concavity, with *P. nemorale* being characterized as having flat leaves and the other two by clearly concave leaves, [3,9,12,14,63].

The leaf apex of *Plagiothecium* species may be serrate or not, [9,12,14]. Among the analyzed taxa, some species (e.g., *P. cavifolium sensu stricto, P. subjulaceum*) do not have a serrate apex, while others (*P. ikegamii, P. otii, P. sakuraii*) are clearly serrate. This is another very strong characteristic that distinguishes closely related species from each other. Taking into account other taxa, apical serration distinguishes, among others, *P. denticulatum* from *P. denticulatum* var. *obtusifolium; P. nemorale* from *P. longisetum;* or *P. nemorale* from *P. succulentum* (Wilson) Lindb, whereas, *P. denticulatum* and *P. nemorale* have a clearly serrate apex, and *P. denticulatum* var. *obtusifolium, P. longisetum* and *P. succulentum* are non-serrate [2,3,9,12,14,63].

The abovementioned features are very helpful in the analysis of material from *Plagiothecium*, and their clear variability may be a premise for further detailed taxonomic studies of individual taxa. However, one of the most important taxonomical features separating the species of *Plagiothecium* are the dimensions of the cells from the middle part of the leaf, [2,9,12,14,63]. Within the *P. cavifolium* complex, species with long (over 101 μ m) cells (*P. cavifolium sensu stricto*, *P. ikegamii*, *P. otii*, *P. sakuraii*) and short (less than 100 μ m) cells (*P. subjulaceum*) were distinguished. We find similar differences between many other closely related taxa of *Plagiothecium*, incl. *P. nemorale* and *P. longisetum* or *P. nemorale* and *P. succulentum*. The first is characterized by cells shorter than 100 μ m, while *P. longisetum* and *P. succulentum* have much longer cells, [2,3,9,14,63].

Taxa of *Plagiothecium* are usually collected sterile [13], and therefore the taxonomically significant features of species from the genus are often focused on the qualitative and quantitative features of the gametophyte [5,66]. However, the sporophyte also plays a very important taxonomic role. The length of the seta allows one to distinguish closely related

P. nemorale and *P. longisetum*, while the orientation of the capsule is key to distinguishing, among others, *P. schofieldii* and *P. denticulatum* as well as *P. laetum* and *P. curvifolium*. While *P. schofieldii* and *P. laetum* are characterized by an erect capsule, *P. denticulatum* and *P. curvifolium* have capsules that are inclined to horizontal, [3,9,14,63]. The conducted research shows that within the analyzed complex, most of the described taxa are characterized by inclined capsules, and only *P. flaccidum* is characterized by an erect one.

Differences between all the taxa mentioned above, as well as the taxonomic significance of these features, is clearly confirmed by the currently conducted taxonomic analyzes supported by DNA analysis [52,63–65].

Author Contributions: Conceptualization, G.J.W.; investigation, G.J.W. and W.R.B.; data curation, G.J.W.; writing–original draft preparation, G.J.W., A.T. and W.R.B.; writing—review and editing, G.J.W., A.T. and W.R.B.; visualization, G.J.W.; supervision, G.J.W. and W.R.B.; project administration, G.J.W. All authors have read and agreed to the published version of the manuscript.

Funding: This research received no external funding.

Institutional Review Board Statement: Not applicable.

Informed Consent Statement: Not applicable.

Data Availability Statement: All source data are contained in the manuscript.

Acknowledgments: The authors would like to thank for all the curators and employees of the abovementioned herbaria for their help and access to collections and types.

Conflicts of Interest: The authors declare no conflict of interest.

References

- 1. Ireland, R.R. *A Taxonomic Revision of the Genus Plagiothecium for North America, North of Mexico;* National Museum of Natural Sciences Publication in Botany, The National Museum of Canada: Ottawa, ON, Canada, 1969; Volume 1, 118p.
- Wolski, G.J. Reassessing the taxonomic diversity of *Plagiothecium* section *Orthophyllumin* the North American bryoflora. *Brittonia* 2020, 72, 337–350. [CrossRef]
- Wolski, G.; Nour-El-Deen, S.; Cienkowska, A.; Bożyk, D.; El-Saadawi, W. The Genus *Plagiothecium* Schimp. (Plagiotheciaceae, Bryophyta) in Eurasia: An Annotated Checklist with Distribution and Ecological Data. *Plants* 2021, 10, 868. [CrossRef] [PubMed]
- 4. Bridel, S.E. *Bryologia Universa*; J.A. Barth: Leipzig, Germany, 1827; Volume 2, 848p.
- 5. Wolski, G.J. Are *Plagiothecium cavifolium*, *P*. nemorale and *P*. succulentum indeed variable species? *Pak. J. Bot.* 2018, 50, 1579–1589.
- Iwatsuki, Z. A revision of *Plagiothecium* and its related genera from Japan and her adjacent areas. I. J. Hattori Bot. Lab. 1970, 33, 331–380.
- 7. Ireland, R.R. Synopsis of the genus *Plagiothecium* in North America. *Lindbergia* 1986, 12, 49–56.
- 8. Noguchi, A. Illustrated moss flora of Japan. Part 5. J. Hattori Bot. Lab. 1994, 5, 1031–1253.
- 9. Smith, A.J.E. The Moss Flora of Britain and Ireland; Cambridge University Press: Cambridge, UK, 2001; 1026p.
- Jedlička, J. Monographia specierum Europaerum gen. Plagiothecium s.s. (Partis specialis I. Sumarium). Sp. Vydávané Přirodovědeckou Fak. Masaryk. Univ. Publ. Fac. Sci. Univ. Masaryk. 1948, 308, 1–45.
- 11. Jedlička, J. Monographia specierum europaerum gen. Plagiothecium s.s. (Tabulae photographiae 1–7 et tabulae 1–32). *Sp. Vydávané Přirodo Vědeckou Fak. Masaryk. Univ.* **1950**, *318*, 1–8.
- 12. Nyholm, E. Family Plagiotheciaceae. In *Illustrated Moss Flora of Fennoscandia*. *II. Musci. Fascicle 5. Lund*; The Botanical Society of Lund: Lund, Sweden, 1965; pp. 620–647.
- 13. Greene, S.W. The British species of the Plagiothecium denticulatum-P. silvaticum group. *Trans. Br. Bryol. Soc.* **1957**, *3*, 181–190. [CrossRef]
- 14. Lewinsky, J. The family Plagiotheciaceae in Denmark. *Lindbergia* 1974, 2, 185–217.
- 15. Barkman, J. J Het geslacht *Plagiothecium* in Nederland. *Buxbaumia* **1957**, *11*, 13–29.
- 16. Jedlička, J. Klíč k určování evropských druhů a forem rodu Plagiothecium BR. EUR. s. str. Sbor. Klubu prirod. v Brně 1947, 28, 1–11.
- 17. Lefebvre, J.; Lennes, G. Application des fonctions discriminantes de Fisher á la classification de genere *Plagiothecium* (Musci) de Belgique. *Taxon* **1969**, *18*, 291–299. [CrossRef]
- 18. Bruch, P.; Schimper, W.P.; Gümbel, W.T. *Bryologia Europaea Seu Genera Muscorum Europaeorum Monographice Illustrata*; Schimper, W.P., Ed.; Sumptibus Librariae, E. Schweizerbart: Stuttgart, Germany, 1851; 436p.
- 19. Schimper., W.P. Corollarium Bryologiae Europaeae conspectum diagnosticum familiarum, generum et specierum, adnotationes novas atque emendationes, complectens.; Stuttgartiae, Sumtibus Librariae E. Schweizerbart: Stuttgart, Germany, 1856; Volume 2, 886p.
- 20. Schimper, W.P. Synopsis muscorum Europaeorum: Praemissa introductione de elemen-tis bryologcis tractante; Stuttgartiae: Stuttgart, Germany, 1876; Volume 1, 735p.

- 21. Lindberg, S.O. De *Hypno elegante* Hook. Bot. Not. 1865, 8, 137–146.
- 22. Sullivant, W.S. Icones Muscorum, or Figures and Descriptions of Most of those Mosses Peculiar to Eastern North America which Have not Heretofore Been Figured; Sever and Francis: Cambridge, UK, 1864; 216p.
- 23. Molendo, L. Moos-Studien aus Algäuer Alpen. Beiträge zur Phytogeographie. Ber. Des Nat. Ver. Augsbg. 1865, 18, 77–241.
- 24. Milde, J. Bryologia Silesiaca; A. Felix: Lepzig, Germany, 1869; 410p.
- 25. Röll, J. Die Thüringer Laubmoose und ihre geographische Verbreitung. *Ber. Über Die Senckenbergische Nat. Ges. Frankf. Am Main* **1875**, *1*, 146–329.
- 26. Röll, J. Die Thüringer Torfmoose und Laubmoose. Systematischer Teil. Hedwigia 1915, 56, 1–287.
- Jaeger, A.; Sauerbeck, F. Genera et species muscorum systematice disposita; seu. adumbratio florae muscorum totius orbis terrarum; Part 8. Bericht über die Th\u00e4tigkeit der St. Gallischen Naturwissenschaftlichen Gesellschaft; Werner Hausknecht: St. Gallen, Switzerland, 1878; pp. 211–454.
- 28. Kindberg, N.C. Die Familien und gattungen der Laubmoose (Bryineae) Schwedens und Norwegens. Hauptsächlich nach dem Lindbergschen Systeme. *Bih. Til Kongliga Sven. Vetensk. Akad. Handligar* **1892**, *6*, 1–25.
- 29. Kindberg, N.C. Check-list of European and North American Mosses (Bryineae). Can. Rec. Sci. 1894, 6, 17–23; 72–76.
- 30. Breidler, J. Die Laubmoose Steiermarks und ihre Verbreitung. Mitt. Der Nat. Ver. Für Steiermark 1891, 28, 3–234.
- 31. Dixon, H.N. The Student's Handbook of British Mosses; V.T. Sumfield: Eastbourne, UK, 1896; 520p.
- 32. Warnstorf, C. Neue Beitrage zur Kryptogamenflora der Mark Brandenburg. II. Specieller Tiel. *Verh. Des Bot. Ver. Für Die Prov. Brandenbg. Und Die Angrenz. Länder* **1899**, *41*, 19–80.
- 33. Warnstorf, C. Kryptogamenflora der Mark. Brandenburg und Angrenzender Gebiete Zweiter Band. Laubmoose; Gebrüder Bormtraeger: Leipzig, Germany, 1906; 1160p.
- Héribaud, J. Les muscinées d'Auvergne. Mémoires De l'Académia Des Sci. Belle Lett. Et Arts De Clarmont-Ferrand Sér. 2 1899, 14, 1–546.
- 35. Braithwaite, R. The British Moss-flora. In *Pleurocarpous Mosses and Sphagna*; L. Reeve & Co.: London, UK, 1896–1905; Volume 3, 274p.
- 36. Mönkemeyer, W. Beiträge zur Moosflora des Wesergebirges. Hedwigia 1903, 42, 89–95.
- 37. Mönkemeyer, W. Die Laubmoose Europas. IV Band Ergänzungsband Andreales—Bryales. In *Kryptogamen-Flora von Deutschland, Osterreich und der Schweiz*; Rabenhorst, L., Ed.; Akademische Verlagsgesellschaft: Leipzig, Germany, 1927; 960p.
- 38. Podpěra, J. Ein Beitrag zur Laubmoosflora Böhmens. Verh. Der Zool. Bot. Ges. Wien 1904, 54, 507–515.
- Podpěra, J. Conspectus Muscorum Europaeorum; Nakladatelství Československé Akademie Věd: Prague, Czech Republic, 1954; 697p.
- Limpricht, K.G. Dei Laubmoose Deutschlands, Oesterreichs und ser Schweiz Unter Berücksichtigung der übrigen Länder Europeas u. Siberians; Eduard Kummer: Leipzig, Germany, 1904; pp. 1–864.
- 41. Cardot, J. Mousses nouvelles du Japon et de Corée. Bull. De La Société Bot. De Genéve Sér. 2 1912, 4, 378–387.
- 42. Kern, F. Beiträge zur Moosflora der Pyrenäen. Jahres-Ber. Der Schles. Ges. Für Vaterländische Cult. 1914, 2, 34–43.
- 43. Reimers, H. Beiträge zur Moosflora Chinas, I. Hedwigia 1931, 71, 1–77.
- 44. Grout, A.J. Moss Flora of North America North of Mexico; A.J. Grout: Newfane, VT, USA, 1932; Volume 3, 581p.
- 45. Sakurai, K. Beobachtungen über Japanische Moosflora, XIII. Bot. Mag. 1937, 51, 8–14. [CrossRef]
- 46. Sakurai, K. Classification of the genus *Plagiothecium* in East Asia. Bot. Mag. **1949**, 62, 111–120. [CrossRef]
- 47. Jensen, C. Plagiothecium—Skandinaviens Bladmossflora; Ejnar Musnksgaard: Copenhagen, Denmark, 1939; pp. 427–492.
- 48. Jedlička, J. Monographia speciorum europaearum gen. Plagiothecium Bryol. eur. s. str. Partis specialis II. Distributio geographia specialis. *Sp. Vydávané Přirodo Vědeckou Fak. Masaryk. Univ.* **1961**, *16*, 173–223.
- 49. Ukrainskaya, G.J. De taxis interspecificis generis *Plagiothecium* Schimp. in B.S.G. notula. *Nov. Sist. Nizshikh Rastenii* **1996**, *31*, 179–185.
- Rabenhorst, L. Bryotheca Europaea Die Laubmoose Europa's unter Mitwirkung mehrerer Freunde der Botanik gesammelt und herausgegeben von Dr. L. Rabenhorst. Rabenhorst Bryoth. Eur. 1864, 16, 765.
- Wynns, J.T. Molecular Phylogeny and Systematic Revision of the Pleurocarpous Moss Genus Plagiothecium. Ph.D. Thesis, University of Copenhagen, Copenhagen, Denmark, 2015; pp. 368.
- 52. Wynns, J.T.; Munk, K.R.; Lange, C.B.A. Molecular phylogeny of *Plagiothecium* and similar hypnalean mosses with a revised sectional classification of *Plagithecium*. *Cladistics* **2017**, *37*, 469–501.
- 53. Husnot, T. Muscologia Gallica; Athis: Cahan, France, 1892–1894; Volume 2, pp. 258–285.
- 54. Warnstorf, C. Neue Beiträge zur Kryptogamenflora von Brandenburg. *Verhandlungen des Botanischen Vereins der Provinz Branderburg* **1900**, 42, 175–221.
- 55. Paris, E.G. Index Bryologicus sive Enumeratio Muscorum Hucusque Cognitorum adjunctis Synonyma Distributioneque Geographica Locupletissimis; Parisiis: Paris, France, 1905; 1380p.
- 56. Roth, G. Die Europäischen Laubmoose; W. Engelmann: Leipzig, Germany, 1905; Volume 2, 733p.
- 57. Walther, A.; Molendo, L. Die Laubmoose Oberfrankens; W. Engelmann: Leipzig, Germany, 1868; 279p.
- 58. Amann, J.J. Flore des Mousses de la Suisse; Herbier Bossier: Geneve, Switzerland, 1918; 414p.
- 59. Gray, A. Manual of the Botany of the Northern United States, 2nd ed.; Wiley: Hoboken, NY, USA, 1856; 739p.

- 60. Crum, H.; Steere, W.C.; Anderson, L.E. A new list of mosses of North America north of Mexico. *Bryologist* **1973**, *76*, 85–130. [CrossRef]
- 61. Anderson, L.E.; Crum, H.A.; Buck, W.R. List of the mosses of North America north of Mexico. *Bryologist* **1990**, *93*, 448–499. [CrossRef]
- 62. Suzuki, T.A. Revised new catalog of the mosses of Japan. Hattoria 2016, 7, 1–223.
- 63. Wolski, G.J.; Nowicka-Krawczyk, P. Resurrection of the *Plagiothecium longisetum* Lindb. and proposal of the new species—*P. angusticellum. PLoS ONE* **2020**, *15*, e0230237. [CrossRef]
- 64. Wolski, G.J.; Nowicka-Krawczyk, P.; Buck, W.R. *Plagiothecium schofieldii*, a new species from the Aleutian Islands (Alaska, USA). *PhytoKeys* **2021**, *184*, 127–138. [CrossRef]
- 65. Wolski, G.J.; Nowicka-Krawczyk, P.; Buck, W.R. *Plagiothecium talbotii*, a new species from the Aleutians Islends (Alaska, USA). *PhytoKeys* **2022**, 194, 63–73. [CrossRef] [PubMed]
- 66. Wolski, G.J. Morphological and anatomical variability of *Plagiothecium nemorale* in central Poland. *Herzogia* **2017**, *30*, 36–50. [CrossRef]